### GE Courses

FTF and Transfer Students' Experience of D-F-W Grades Cheryl Chapman, English, CLA Grace Reynolds, HCA, CHHS Jalal Torabzadeh, Mechanical Engineering, COE

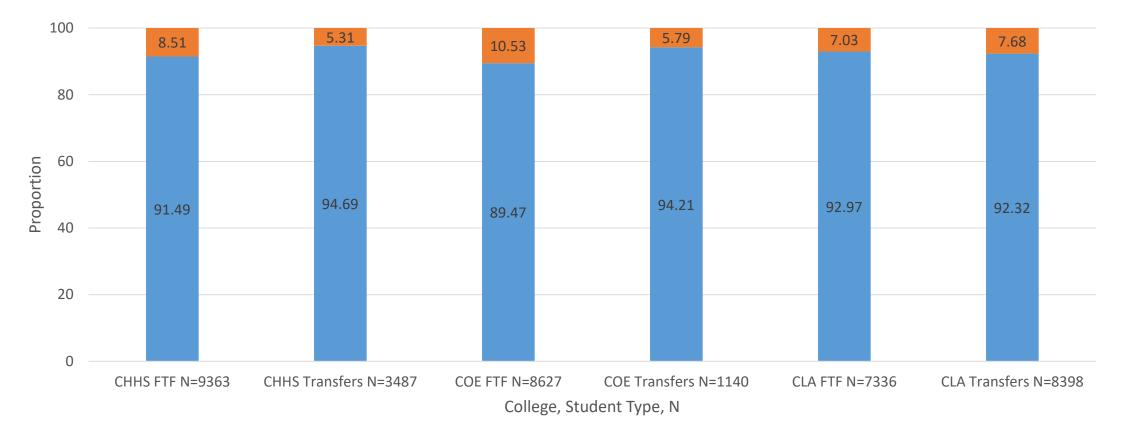
### Overview D-F-W grades and GE courses

- Written Communication (A.1)
- Oral Communication (A.2)
- Critical Thinking (A.3)
- Mathematics/Quant. Reasoning (B.2)
- Life Sciences (B.1.a)
- Life Sciences No Lab (B.1.a.NL)
- Physical Sciences (B.1.b)
- Physical Sciences No Lab (B.1.b.NL)
- The Arts (C.1)
- Humanities: Literature (C.2.a)
- Humanities: Philosophy (C.2.b)
- Humanities: Foreign Lang. (C.2.c)
- U.S. History (D.1.a) Const. & American Ideals (D.1.b)
- Social Sciences & Citizenship (D.2)
- Lifelong Learning & Self-Dev. (E)

• Short-term goal:

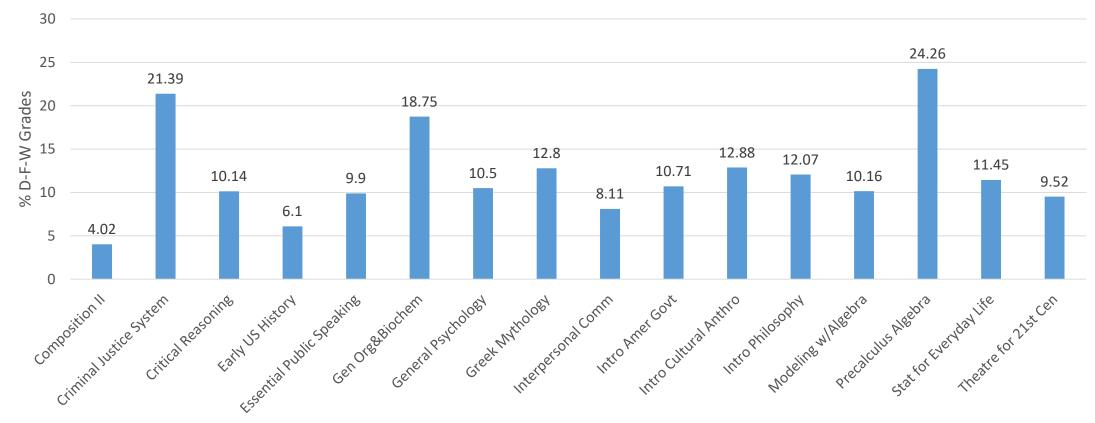
- Describe the phenomenon of D-F-W grades in GE courses across colleges for FTF as a measure of student success.
- Long-term goal:
  - What is the impact of D-F-W grades during the first semester at CSULB on attrition?

#### % of ABC versus DFW grades across colleges, GE courses only



ABC DFW

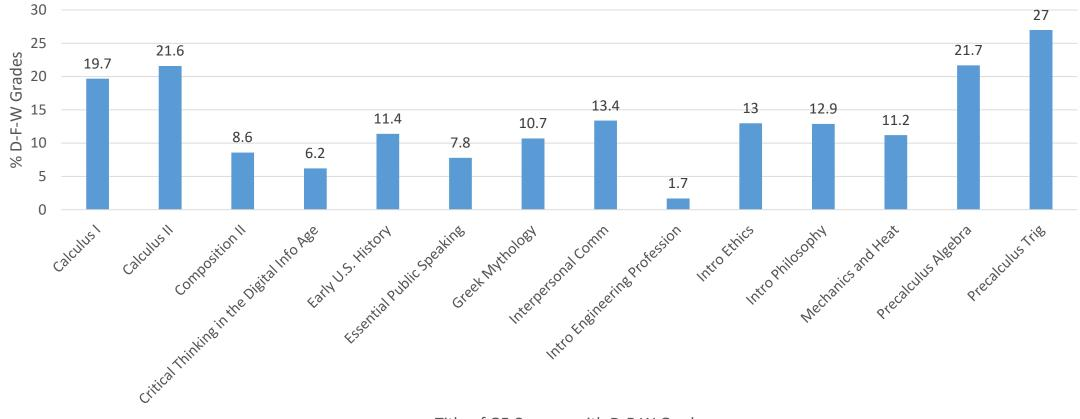
# % D-F-W Grades for <u>CHHS FTF</u> by Course Title across 3 cohorts (FA 13, FA 14, FA 15)



Title of GE Course with D-F-W Grades

Note: Courses with >10 students w/DFW grades

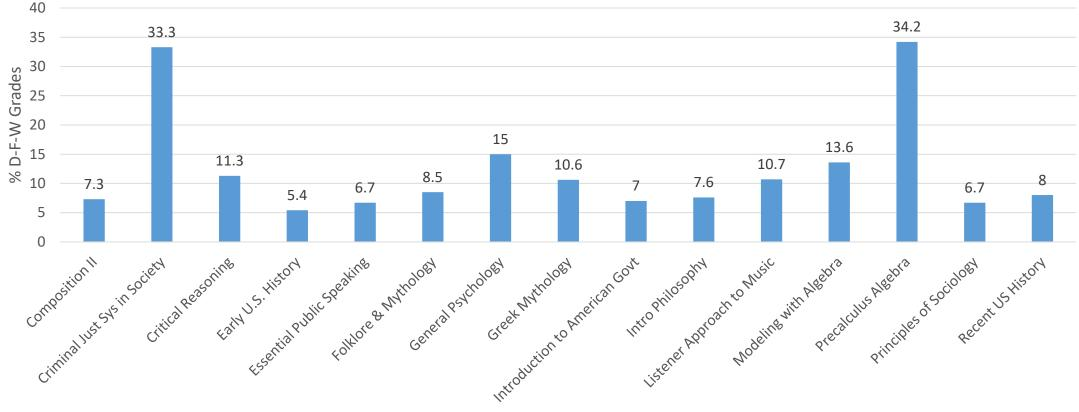
### D-F-W Grades for <u>College of Engineering FTF</u> by Course Title across 3 cohorts (FA 13, FA 14, FA 15)



Title of GE Courses with D-F-W Grade

#### Note: >10 students with DFW grades

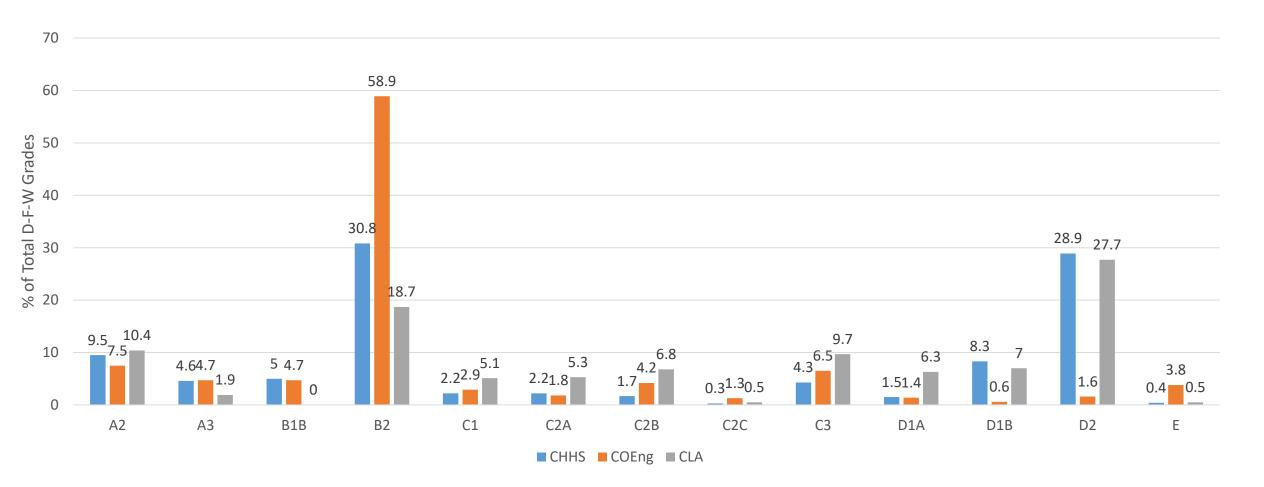
### D-F-W Grades for <u>College of Liberal Arts FTF</u> by Course Title across 3 cohorts (FA 13, FA 14, FA 15)



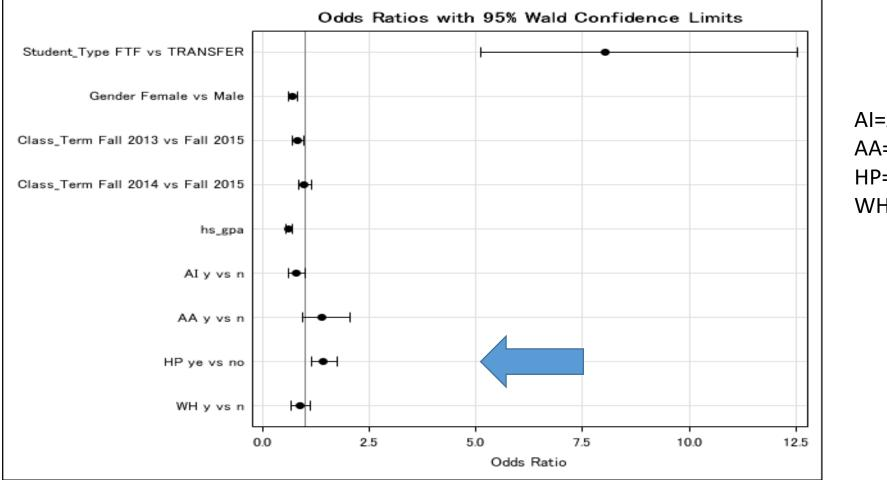
Title of GE Courses with D-F-W Grades

Note: >10 students with DFW grades

## % of D-F-W Grades for **FTF** by GE Category across CHHS, COE, and CLA, 3 cohorts (FA 13, FA 14, FA 15)



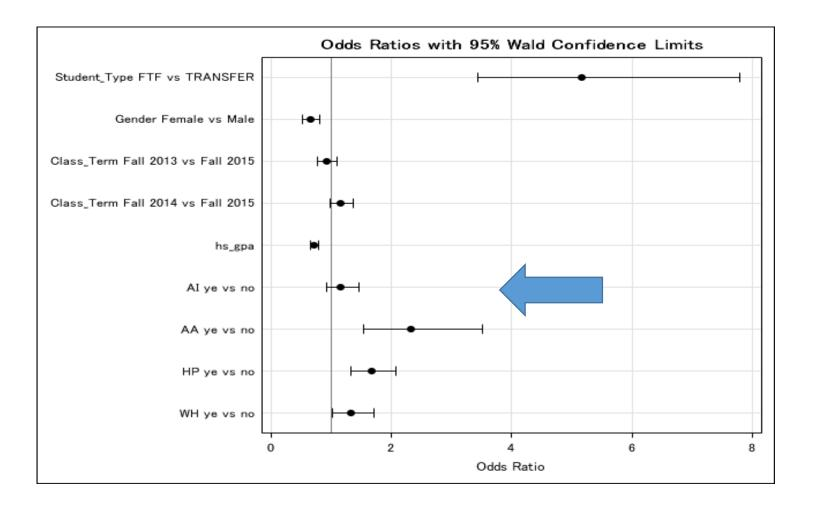
# Logistic regression predicting DFW grades in GE courses, CHHS



AI=Asian AA=African American HP=Hispanic WH=White

Hispanics have significant and positive odds of D-F-W grades

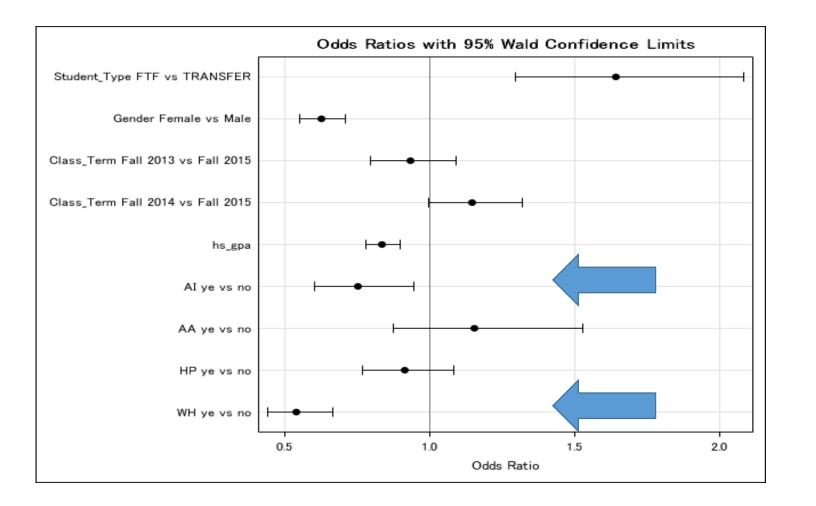
# Logistic regression predicting DFW grades in GE courses, COE



AI=Asian AA=African American HP=Hispanic WH=White

Asians are only group with no significant odds of D-F-W grades.

# Logistic regression predicting DFW grades in GE courses, CLA



AI=Asian AA=African American HP=Hispanic WH=White

Asians and Whites significantly less likely to receive D-F-W grades

### Observations as of today...

- Overall
  - FTF more likely to receive D-F-W grades compared to transfer students for GE courses.
  - The higher the overall HS GPA, the less likely the student is to get D-F-W grades in GE course.
- Differential effects of gender/ethnicity across colleges
  - Female students less likely to fail GE courses.
  - Hispanics in CHHS more likely to fail GE courses.
  - All ethnic groups likely to fail GE courses in COE except Asians.
  - Whites and Asians significantly less likely to fail GE courses in CLA
- Differential effects of GE categories
  - B2 courses have high proportions of D-F-W grades across all colleges; more B2 courses required for COE majors.
  - CLA and CHHS very similar with respect to proportion of DFW grades in D2 courses.
- Difficult to analyze GE courses because of double counting—GE or major?
- Not possible to address class size because enrollment caps for the same GE course vary across modalities (in person, on-line) and target students (honors, remedial, general).

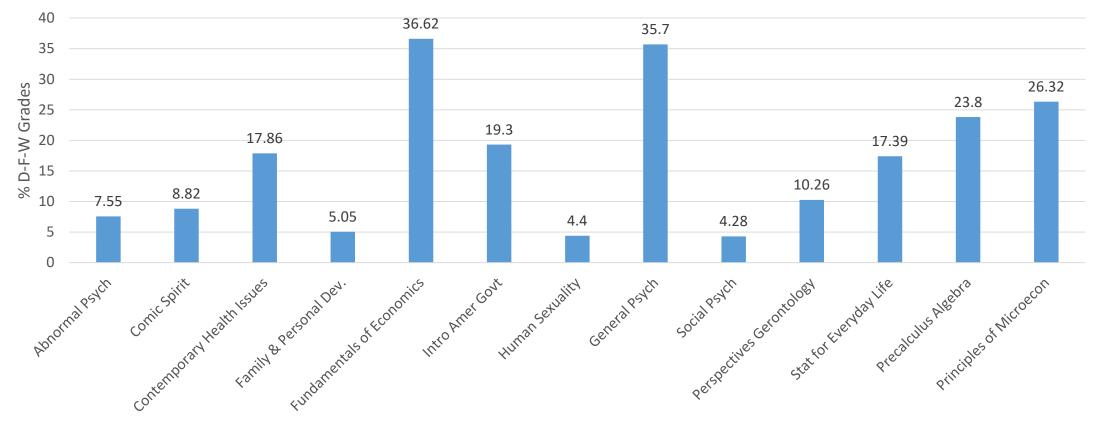
#### Future directions...

- Continue to work with data from all colleges (not just CHHS, COE, CLA) to describe patterns of D-F-W grades in GE courses.
- Obtain spring semester data on 3 cohorts to assess attrition from D-F-W grades in all colleges; separate out D-F grades from Ws.
- Conduct further analyses of transfer students and Writing Intensive, Global Issues and Human Diversity courses.
- Reflection: We've come a long way as new data fellows and learned a lot!

### Supplemental Slides

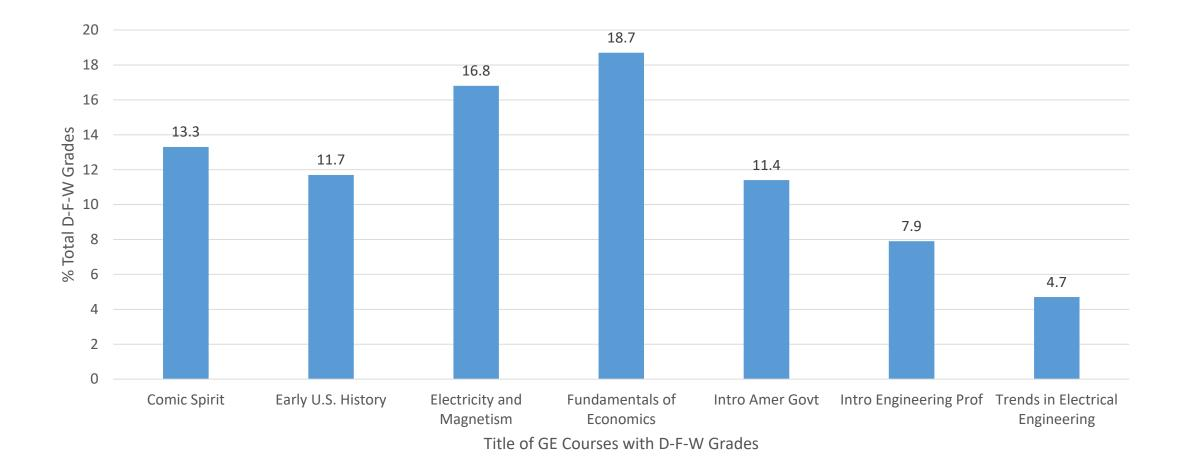
For transfer students, GE courses and D-F-W grades

### % D-F-W Grades for <u>CHHS Transfers</u> by Course Title across 3 cohorts (FA 13, FA 14, FA 15)

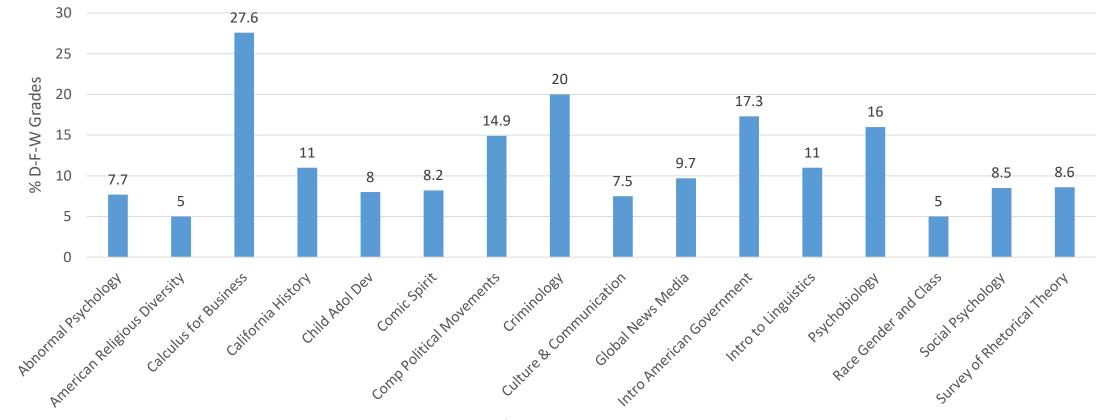


Title of GE Courses with D-F-W Grades

### % of D-F-W Grades for <u>College of Engineering Transfers</u> by Course Title across 3 cohorts (FA 13, FA 14, FA 15)



### D-F-W Grades for <u>College of Liberal Arts Transfers</u> by Course Title across 3 cohorts (FA 13, FA 14, FA 15)



Title of GE Course with D-F-W Grades

## % of D-F-W Grades for **Transfers** by GE Category across CHHS, COE, and CLA, across 3 cohorts

